

NAME: Julie Sample

CANDIDATE ID: #000340

EMAIL: julie@sample.com

JOB APPLYING FOR: N/A

INVITED BY: Ken Crowell (kenc@employtest.com)

ORGANIZATION: Demo
TESTING TIME: 12 min.
TEST VERSION: ECP VI



STARTED:

09/03/2110:27 AM

COMPLETED: 09/03/21 10:39 AM

TOTAL SCORE SUMMARY

The large circle represents the average of the scale scores included in this profile. Scores are presented in terms of percentiles and indicate where the candidate falls relative to everyone else who has completed this profile. Review individual scale details to understand strengths and potential areas for improvement.



SCORE DETAILS

Logical Reasoning (V1)

Verbal Reasoning (V1)



IQ EQUIVALENCE



General Abilities

- Able to learn complex tasks.
- Thinks quickly and can problem solve effectively.
- Able to engage in tasks involving decision making.



Total Attempted



Total Correct



% Correct of Attempted



Avg. Time/Qst. (Sec.)

Population Avg.

28/40

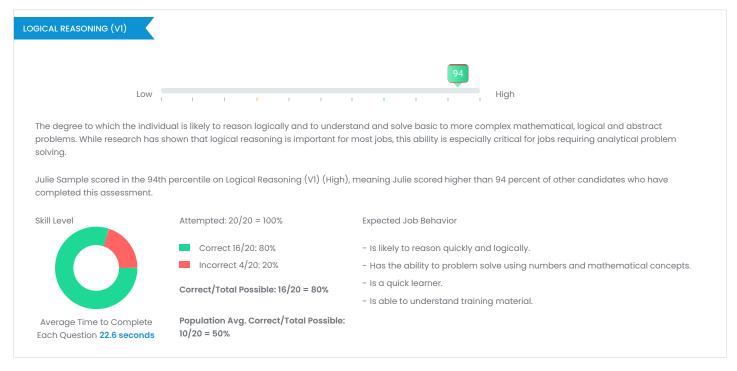
19

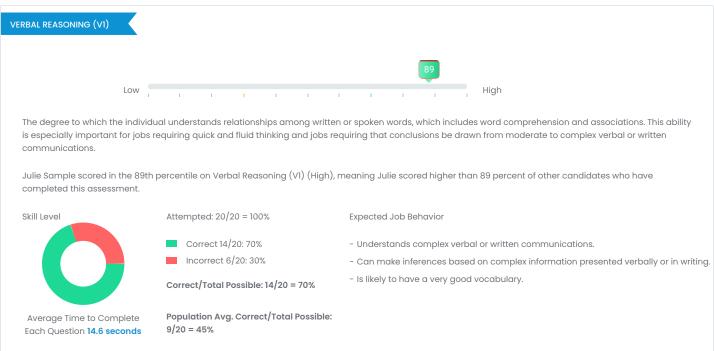
68%

28

SCALE SCORE INTERPRETATIONS

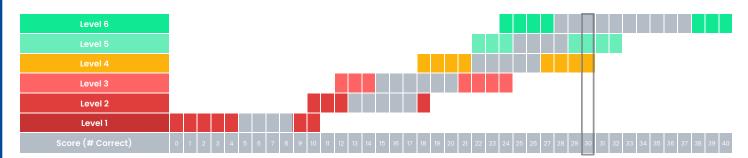
The information that follows offers detailed interpretations for each scale included in this profile. The Skill Level graphic below shows the percentage of test items the candidate answered correctly compared to those answered incorrectly. This illustration is useful for assessing the degree of skill/knowledge the individual demonstrated.





ELITE COGNITIVE PROFILE AND JOB FIT

Research examining the average intelligence level of individuals within various occupations has found significant differences between job levels. The following table offers general guidelines with respect to samples of occupations that have been associated with various levels of intelligence. The score obtained by the candidate on the Elite Cognitive Profile is highlighted by the vertical bar. The bar indicates where the score falls with respect to the general intelligence ranges of individuals within the various job categories/levels presented. The middle range for each job level indicates the optimal score range for that level.



Level 6

CEO, Physicians and Surgeons, Lawyers, Engineers, Government Officials, College Professors, Research Scientists.

Level 5

Managers, Accountants, Computer Occupations, Pharmacists, Nurse, High School Teachers, Real Estate Occupations, Sales, Creative Jobs.

Level 4

Management Trainee, Purchasing Agent, Accounting Clerk, Customer Service Reps., Sales Reps., Policemen, Supervisor, Lab Technician, Electricians, Claims Adjusters, Cashier, Teller, Field Technician, Receptionist, Data Processing, General Clerk, News Writer, Head Mechanic.

Level 3

File Clerk, Material Handler, Machine Operators, Shopkeepers, Welders, Butchers, Warehouse Personnel, Carpenters, Cooks, Bus/Truck Drivers, Farmers, Maintenance Worker, Shipping Clerk, Security Guard.

Level 2

Laborers, Factory Packers and Sorters, Upholsterers, Gardeners, Miners, Assembler, Nurse's Aide.

Level 1

Casual Worker.

INTERPRETATION GUIDELINES

Scores that fall within particular job level, indicate that the candidate has the intellectual capacity to perform the requirements of the jobs within that level. The gray area indicates the ideal score range for that particular job level. Scores within this range indicate a good match between the candidate's cognitive skills and those required of the job.

Scores that fall to the right of the gray area, particularly when they fall outside of a particular job level range, indicate a higher probability that the candidate will find the job to be less intellectually challenging. These candidates might be better suited, from an intellectual standpoint, for a higher level position. Their intellectual level may result in boredom if the job they are being considered for is not mentally challenging enough. Specific job tasks and routines should be discussed with the candidate so that they understand the level of their responsibilities. Realistic job growth opportunities should also be discussed.

Scores that fall to the left of the gray areas, particularly when they fall outside of a particular job level range, indicate a higher probability that the candidate will struggle to meet some of the intellectual requirements of the jobs within those levels. These candidates will need to work harder to understand and accomplish the more intellectually challenging aspects of the job. Therefore, specific expectations should be discussed with the candidate with regard to these more challenging requirements.

MANAGEMENT STRATEGIES

This section of the report offers suggestions for developing or managing the candidate based on his/her Profile responses.





- This individual's ability to understand complex communications makes them ideal for intellectually demanding jobs.
- Needs to be intellectually challenged.

 Their ability to understand complex communications makes them an ideal source for coaching or explaining complex instructions to others.

INTERVIEW GUIDE

This report includes follow-up interview questions that focus on those areas where further development might be needed. These questions serve as an excellent guide during the hiring process, coaching or developmental efforts to further uncover potentially negative behavioral tendencies

LOGICAL REASONING (VI)

QUESTION

The candidate demonstrated a high level of skill in this area, therefore follow-up questions are not provided for this dimension. You may ask your own question and rate the response on the rating scale provided.

RESPONSE NOTE:

Response Expected of a Poor Performing Response Expected of a Satisfactory Employee Employee Employee

VERBAL REASONING (VI)

QUESTION

The candidate demonstrated a high level of skill in this area, therefore follow-up questions are not provided for this dimension. You may ask your own question and rate the response on the rating scale provided.

RESPONSE NOTE:

Response Expected of a Poor Performing Response Expected of a Satisfactory Employee Employee Employee Employee 7

SUM OF RATINGS:	NUMBER OF QUESTIONS RATED:	AVERAGE RATING:
		(Sum of all ratings divided by the number of questions rated.)